## Using tempered Glass?

#### WHO WE ARE

AGNORA is an award-winning glass fabricator providing the largest, high-quality architectural glass in North America.

Known as an industry leading, team-based customer service company, AGNORA employs innovative production processes and invests in leading-edge machinery to push the boundaries of what is possible in architectural glass fabrication and meet challenging design objectives brought by their customers.





#### Louis Moreau Head of Technology and Innovation, AGNORA

Louis brings a unique mix of international experiences in float manufacturing, high-performance vacuum coatings, large building glazing, and high-end glass fabrication.

Louis considers architecture as the purest form of art and loves glass. He explores the limits of materials and processes to create innovative solutions that can be easily built.



Adam Mitchell Marketing Manager, AGNORA

Adam is a marketing professional focused on the manufacturing sector for over 10 years. He has a strong focus on building relationships and delivering value added content that support evolving partnerships.

## Using Tempered Glass?

# Understand the risks and how to avoid them!

Optical distortion

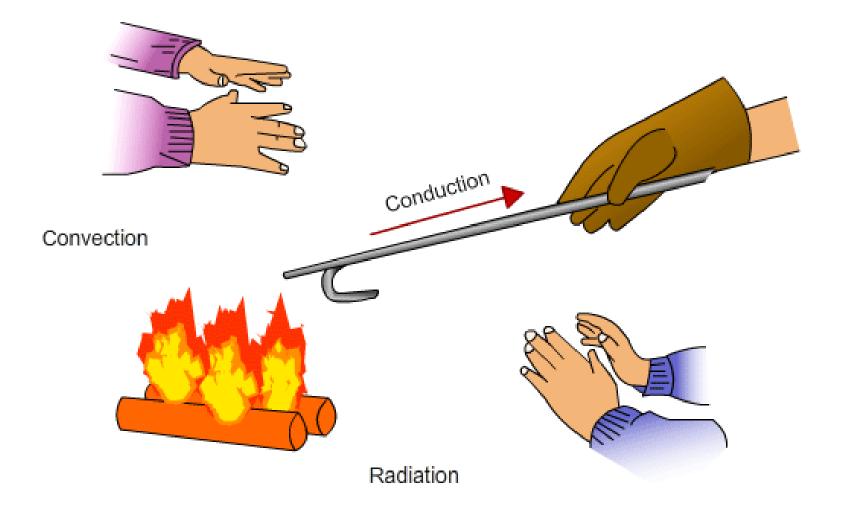
Anisotropy

Spontaneous breakage



Optical Distortion

#### Convection, Conduction and Radiation





- Heat Distribution
  - Left ⇔ Right
  - Front ⇔ Back
  - Top <a>‡ Bottom</a>
- Also in Cooling!
- Amount of material
- Speed
- Good craftmanship avoids
  - Overall bow
  - Distortion
  - Edge Lift
  - Pitting
  - Anisotropy

## **Overall Bow**

• Important for two-side su

- Will likely be flatten on fc
- Limits established in botl

					4	C1048	- 18					
TABLE 2 Overall Bow, Maximum												
Nominal	Edge Dimension, cm (in.)											
Thickness Desig.,	0-50 (0-20)	>50–90 (>20–35)	>90–120 (>35–47)	>120–150 (>47–59)	>150–180 (>59–71)	>180–210 (>71–83)	>210-240 (>83-94)	>240-270 (>94-106)	>270-300 (>106-118)	>300-330 (>118-130)	>330-370 (>130-146)	>370-40
mm (in.)	(0-20)	(>20=33)	(>33-47)	(>47=33)	(>39-71)		low, mm (in.)	(>94-100)	(>100=110)	(>110=150)	(>130-140)	(>140-15
3 (1/8)	3.0 (0.12)	4.0 (0.16)	5.0 (0.20)	7.0 (0.28)	9.0 (0.35)	12.0 (0.47)	14.0 (0.55)	17.0 (0.67)	19.0 (0.75)	le ès	the state	
3 (1⁄8) Alternate Method <sup>A</sup>	2.0 (0.08)	2.0 (0.08)	2.0 (0.08)	3.0 (0.12)	5.0 (0.20)	6.0 (0.24)	7.0 (0.28)	8.0 (0.31)	10.0 (0.39)			(4+)
4 (5⁄32)	3.0 (0.12)	4.0 (0.16)	5.0 (0.20)	7.0 (0.28)	9.0 (0.35)	12.0 (0.47)	14.0 (0.55)	17.0 (0.67)	19.0 (0.75)			•••
5 (3⁄16)	3.0 (0.12)	4.0 (0.16)	5.0 (0.20)	7.0 (0.28)	9.0 (0.35)	12.0 (0.47)	14.0 (0.55)	17.0 (0.67)	19.0 (0.75)			
6 (1/4)	2.0 (0.08)	3.0 (0.12)	4.0 (0.16)	5.0 (0.20)	7.0 (0.28)	9.0 (0.35)	12.0 (0.47)	14.0 (0.55)	17.0 (0.67)	19.0 (0.75)	21.0 (0.83)	24.0 (0.94)
8 (5⁄16)	2.0 (0.08)	2.0 (0.08)	3.0 (0.12)	4.0 (0.16)	5.0 (0.20)	6.0 (0.24)	8.0 (0.31)	10.0 (0.39)	13.0 (0.51)	15.0 (0.59)	18.0 (0.71)	20.0 (0.79)
10 (3⁄8)	2.0 (0.08)	2.0 (0.08)	2.0 (0.08)	4.0 (0.16)	5.0 (0.20)	6.0 (0.24)	7.0 (0.28)	9.0 (0.35)	12.0 (0.47)	14.0 (0.55)	17.0 (0.67)	19.0 (0.75)
12–22 (½ –7/8)	1.0 (0.04)	2.0 (0.08)	2.0 (0.08)	2.0 (0.08)	4.0 (0.16)	5.0 (0.20)	5.0 (0.20)	7.0 (0.28)	10.0 (0.39)	12.0 (0.47)	14.0 (0.55)	17.0 (0.67)

<sup>A</sup> Values apply to 3 mm (1/8 in.) thickness only when the alternative checking procedure in 10.7.2 is used.

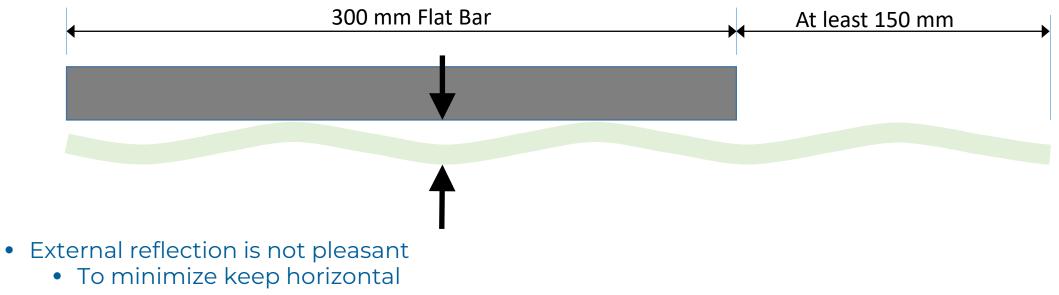
## **Overall Bow**

- Important for two-side sup
- Will likely be flatten on four
- Limits established in both /

	Maximum allowable value for distortion			
Glass Type	Overall bow mm / m	Roller Wave mm		
Uncoated float glass in accordance with EN 572-1 and EN 572-2	3,0	0,3		
Others <sup>a</sup>	4,0	0,5		

Table 4 — Maximum allowable values of overall bow and roller wave distortion for horizontallytoughened glass

## Roller wave



- If vertical will be noticeable also from inside
- Limits established only in EN standards



## Roller wave



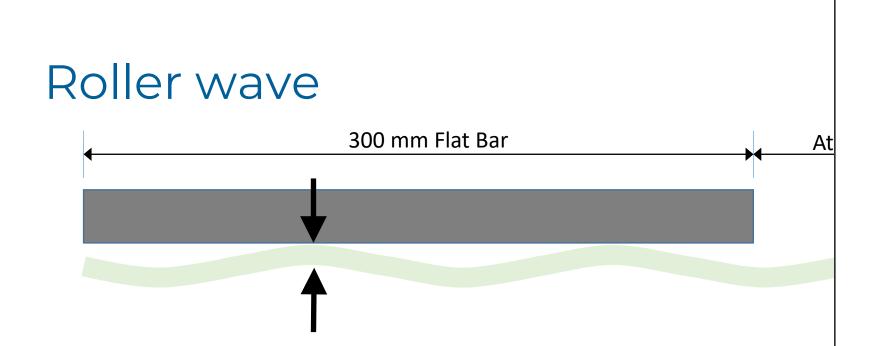
At least 150 mm

- External reflection is not pleasan
  - To minimize keep horizontal

300 mm Flat Bar

- If vertical will be noticeable also f
- Limits established only in EN star

rall bow nm / m 3,0	Roller Wave mm 0.3	
3,0	0,3	
	0,3	
4,0		
surface the manufa	acturer should be consulted.	



- External reflection is not pleasant
  - To minimize keep horizontal

## Edge Kink / Lift

#### Straight Edge



а

- First and last wave on the
- Usually larger value than
- Because it is stronger, oft
- In heat treated laminate bubbles
- Limits established only ir

Type of glass	Thickness of glass mm	Maximum allowable values mm	
Uncoated float glass in accordance with	3	0,5	
EN 572-1 and EN 572-2	4 to 5	0,4	
	6 to 25	0,3	
Others <sup>a</sup>	all	0,5	

Table 5 — Maximum allowable values for edge lift for horizontally toughened glass

For enamelled glass which is not covered over the whole surface the manufacturer should be consulted.

NOTE Dependant upon the wave length of the roller wave an appropriate length of gauge has to be used

## Edge Kink / Lift

#### Straight Edge



а

- First and last wave on the
- Usually larger value than
- Because it is stronger, oft
- In heat treated laminate bubbles
- Limits established only ir

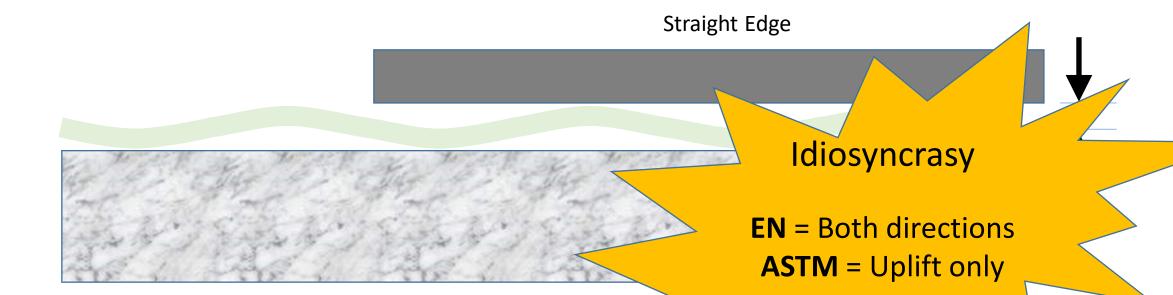
Type of glass	Thickness of glass mm	Maximum allowable values mm	
Uncoated float glass in accordance with	3	0,5	
EN 572-1 and EN 572-2	4 to 5	0,4	
	6 to 25	0,3	
Others <sup>a</sup>	all	0,5	

Table 5 — Maximum allowable values for edge lift for horizontally toughened glass

For enamelled glass which is not covered over the whole surface the manufacturer should be consulted.

NOTE Dependant upon the wave length of the roller wave an appropriate length of gauge has to be used

## Edge Kink / Lift

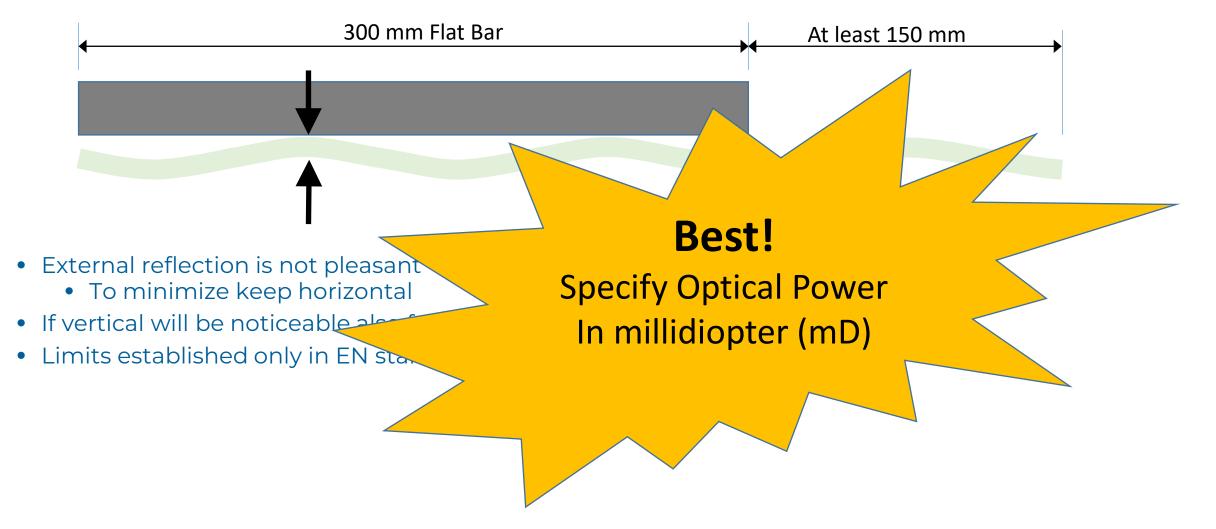


- First and last wave on the lite
- Usually larger value than roller wave
- Because it is stronger, often noticeable from inside
- In heat treated laminate can cause delamination and bubbles
- Limits established only in EN standards

https://vimeo.com/432534989

https://vimeo.com/185532842

## Roller wave



## Farnsworth

Now

Original • 1/4" Annealed 112" x 112" • 15 PSF -76 MPH

• 1/4" Ultra-flat FT+ HST

• 46 PSF - 134 MPH

## Farnsworth

Original • 1/4" Anneale 15 PSF -76 M

• 1/4" Ultra-fla

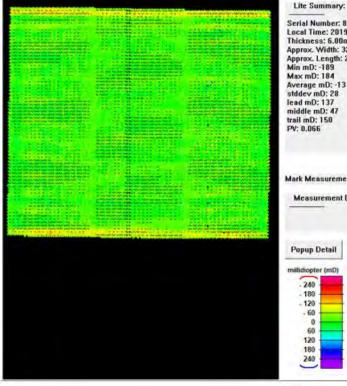
• 46 PSF - 134

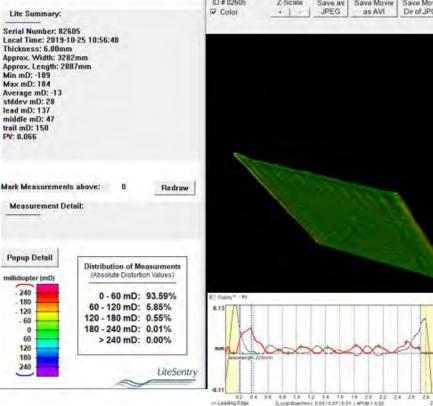
#### Order 30921


#### Line 1

UniSantra " Onjoiry " Revision of a series of a

File Help







126-3/8" X 112-9/16" ٠

PV = 0.066mm - 0.0026" Maximum Peak to Valley measurement.

## Standards

#### • ASTM C1048-18

 Standard Specification for Heat-Strengthened and Fully Tempered Flat Glass

#### • ASTM C1651-11

• Standard Test Method for Measurement of Roll Wave Optical Distortion in Heat-Treated Flat Glass

#### • ASTM C1652

 Standard Test Method for Measuring Optical Distortion in Flat Glass Products Using Digital Photography of Grids

#### EN 14179-1

Glass in building — Heat soaked thermally toughened soda lime silicate safety glass

#### EN 1863-1

Glass in building - Heat strengthened soda lime silicate glass


#### ISO 20657

Glass in building — Heat soaked tempered soda lime silicate safety glass

### Anisotropy



Milwaukee, WI USA



Apple Store Yorkdale Toronto, ON Canada



Apple Store Legacy Boston, MA USA



#### With polarizing filter

Apple Store Glendale, AZ

#### The Word...

#### What does it mean?

#### ≠ Isotropy

- Water
- Vacuum
- Annealed glass

# Anisotropy

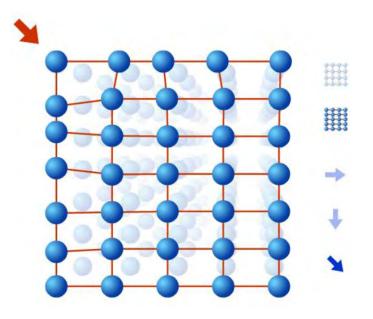


#### The Word...

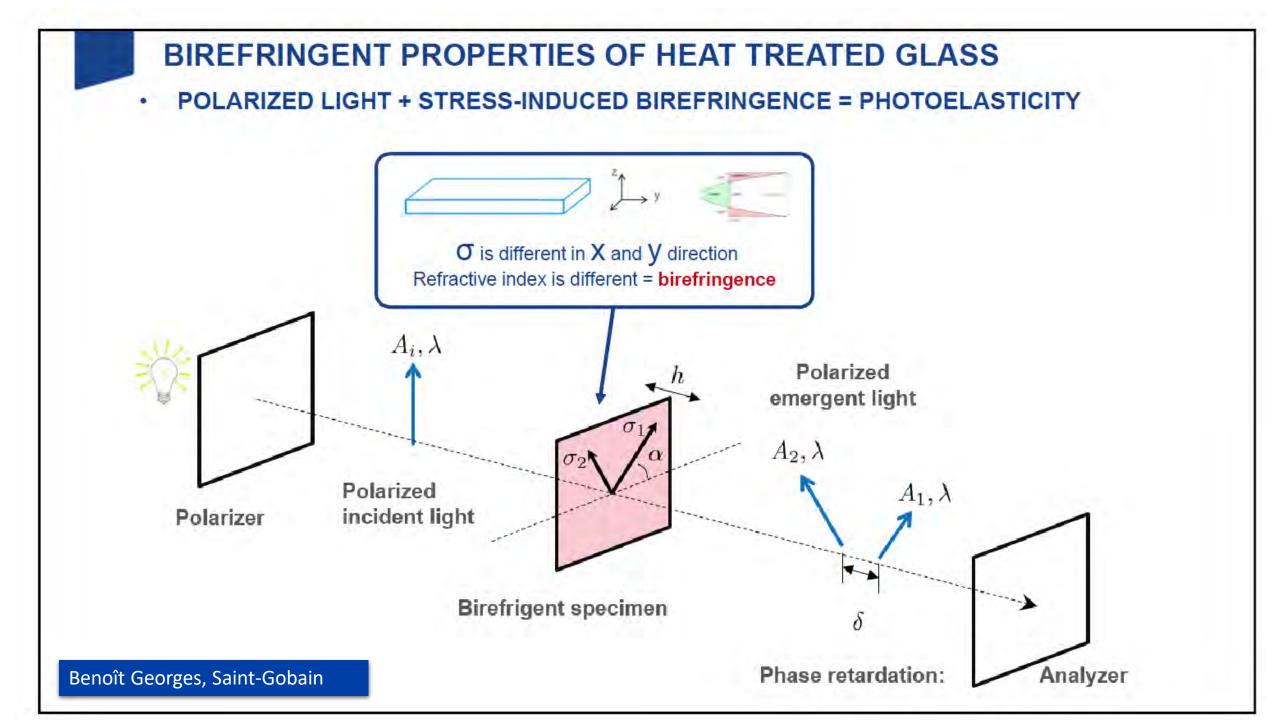
# Birefringence

#### What does it mean?

• Mechanical stress leads to deformation of the material structure and therefore changes the particle density and the velocity of light



- Refracts a single incoming ray in two directions
- Corresponds to the two different polarizations
- Noticeable under polarized light



#### What does it mean?

#### The Word...

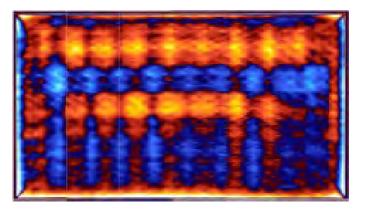
#### Optically anisotropic material

- Having differences of index of refraction
- Heterogenous stresses
  - Caused by not perfectly homogeneous heating and cooling in the tempering furnace
  - Or, for plastic, in the autoclave

# Birefringence

# Area Stresses

Even though there are intentionally high surface and center stresses in tempered glass, the average stress is 0. So, it has no net effect on the P polarized light and does not reflect it. Areas that have an imbalanced parabolic stress profile have a non-zero average stress through the thickness and are able to rotate the P polarized light for reflection.





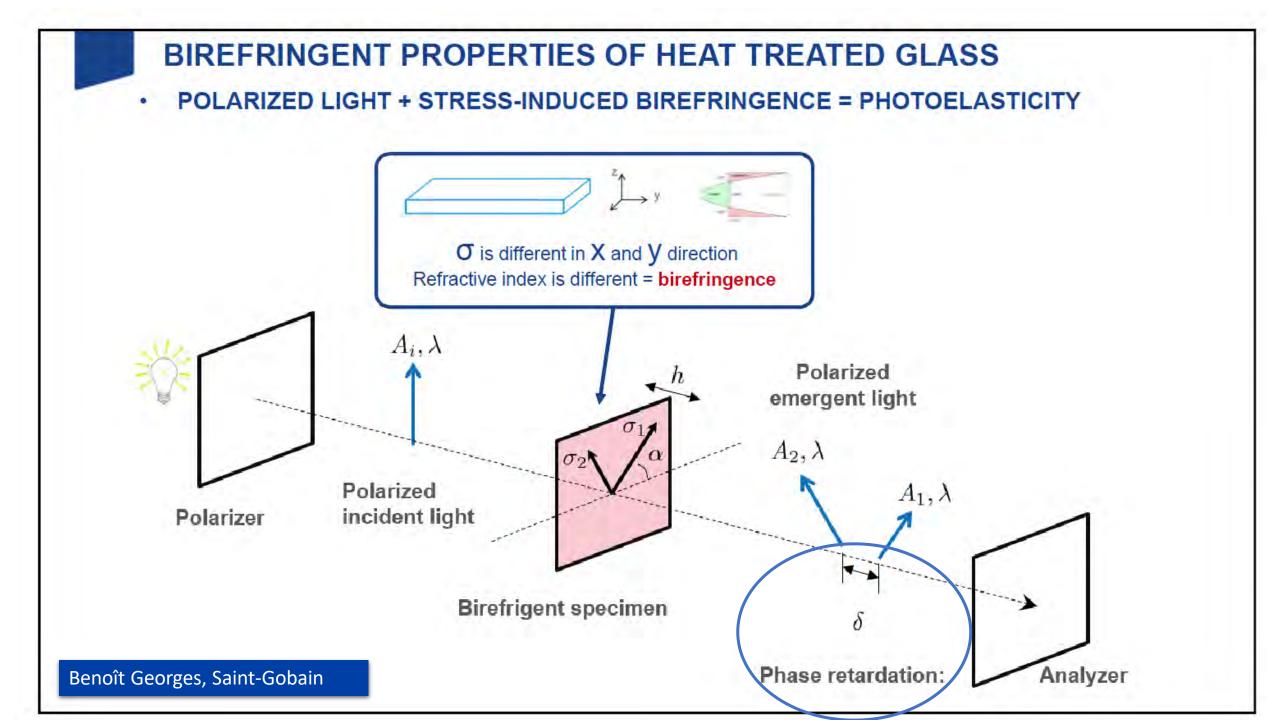


#### What does it mean?

## Retardation

- In a birefringent material, the light waves propagate in the horizontal and vertical directions at different speeds, resulting in an optical path difference or optical retardation
- Measure of birefringence
  - Expressed in nanometer nm

#### The Word...



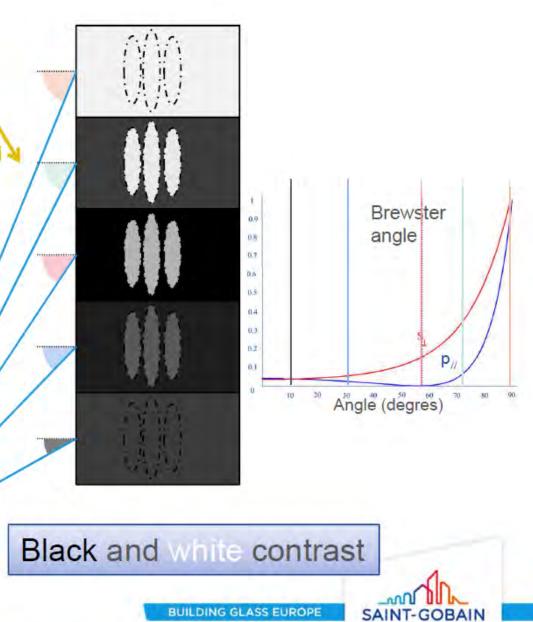



#### PERCEPTION = CONTRAST

p-polarized

Let us consider the illumination p-polarized.

When observing a facade with anisotropic glass, the observed pattern is directly linked to the reflectivity difference between s and p polarizations.



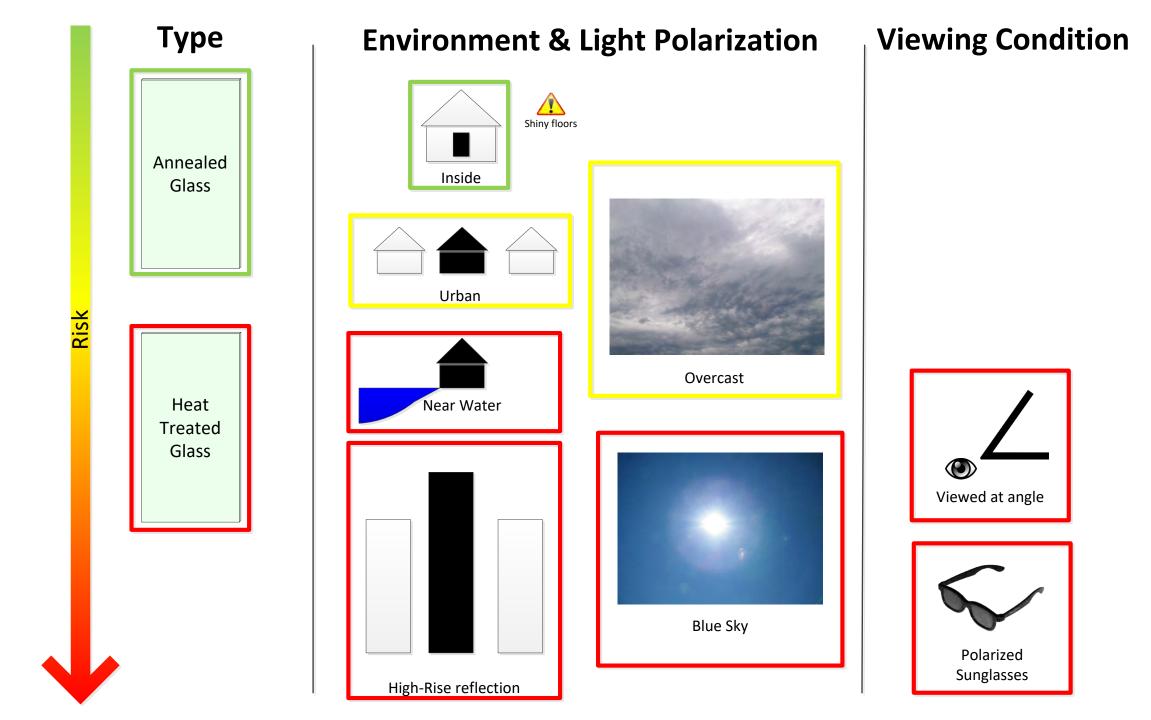


A typical example of iridescence

Eric Hegstrom, LiteSentry









### **C1901-21** Standard Test Method for Measuring Optical Retardation in Flat Architectural Glass

- Standard test method for measuring optical anisotropy
- Heat treated flat monolithic glass
- Educate stakeholders on the phenomenon and on technology available
- Establish a language, a methodology
- Confirm that numerical values are expressed in a fundamental physic unit
- Certify that measurements are consistent, repeatable and traceable
- Building block that allows you to create a **specification**





Osprey 9 by LiteSentry

Commercial Anisotropy Scanners



Ilis - Arcon



SoftSolution



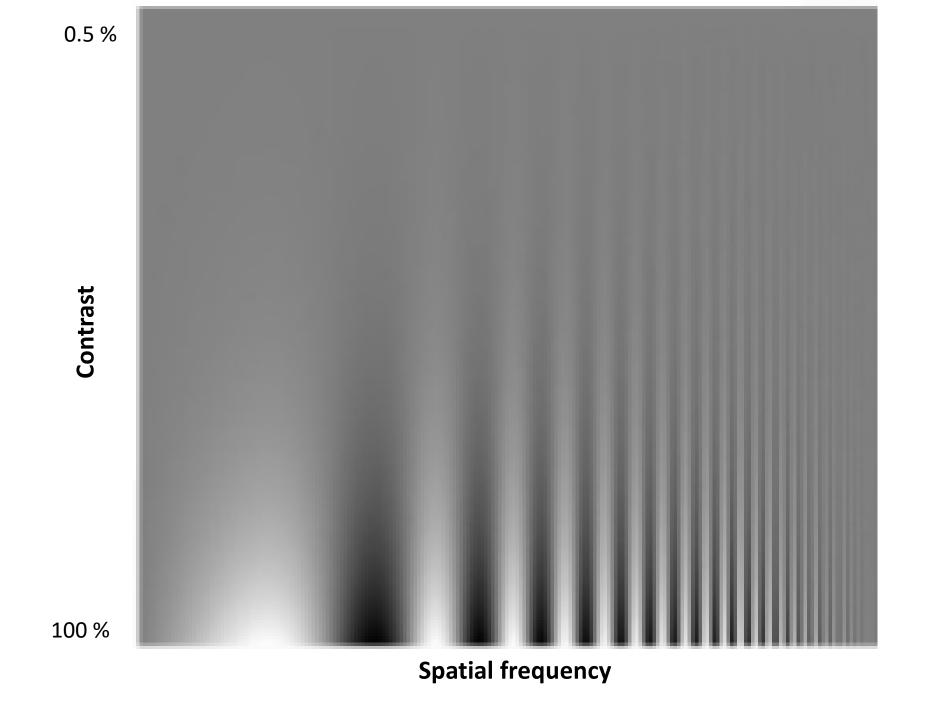
Viprotron

# Quick comparison


Manufacturer	Light source	Туре	Polarization	Captor	Extra function
Arcon ilis	LED Panels	Polarimeter	Circular	StrainCam cameras	
Glaston	LED Panels	Polariscope	Linear	High Resolution Cameras	Direct feedback to furnace operator
Lite-sentry Stress Photonics	Colour balanced	Polarimeter	?	Multiple Grey Field Polariscopes	Distortion Inspection
SoftSolution	Multi-colour telecentric	Polariscope	Circular	Linear sensor	Blemishes, Dimensioning, Edge stress
Viproton	Red stabilized LED	Polariscope	Circular	High Resolution Cameras	Bottom Haze

#### • R&D Watch

- How to evaluate the retardation map
- How to describe the light environment
- Create realistic glass renderings
- How can we measure and describe the light polarisation environment of the building and catch the environments more susceptible to anisotropy?
- Better understand human eye perception
  - Contrast sensitivity




- Use human perception studies to see what is the most important data
  - Mathematical average
  - Island of high retardation
  - How to treat the edges, holes, notches
  - Geometry
- Define a mathematical method to work with the large array of retardation data
- Come up with guidelines per application



Virtual prototyping and aspect prediction with OCEAN ™

Preetham-Wilkie (Polarized) Sky Sun position Altitude = 0° Azimut = 0°



Virtual prototyping and aspect prediction with OCEAN <sup>™</sup>

Preetham-Wilkie (Polarized) Sky Sun position Altitude = 15° Azimut = 292°

## **Takeaways for anisotropy**

It takes two to tango

- Glass with anisotropy
- Polarized light environment
- Computing power and optical technology paved the way to online scanners
- Optical retardation mapping at zero degree is exact to quantify the tempering quality
- Now possible to have accurate and repeatable measurements
  - Objectively improve process
  - Quantify anisotropy between parties

Spontaneous breakage

https://vimeo.com/185494434



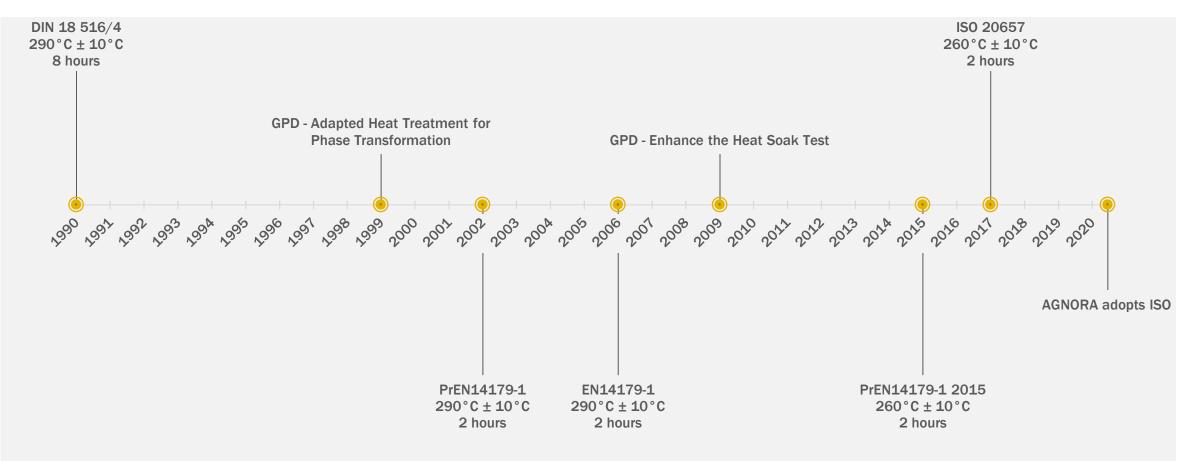
During tempering, phase transformation of NiS from  $\alpha$  to  $\beta$ decreases the volume by ~4% Back to room temperature the particle dreams of returning to their α phase...



Heat Soak Testing make the dream come true faster...

### Heat Soak Test regulation a bit of history

### No North American standard





#### stoi.chi.om.e.try | \ stai-kē-'ä-mə-trē

#### **Definition of** *stoichiometry*

1: a branch of chemistry that deals with the application of the laws of definite proportions and of the conservation of mass and energy to chemical activity

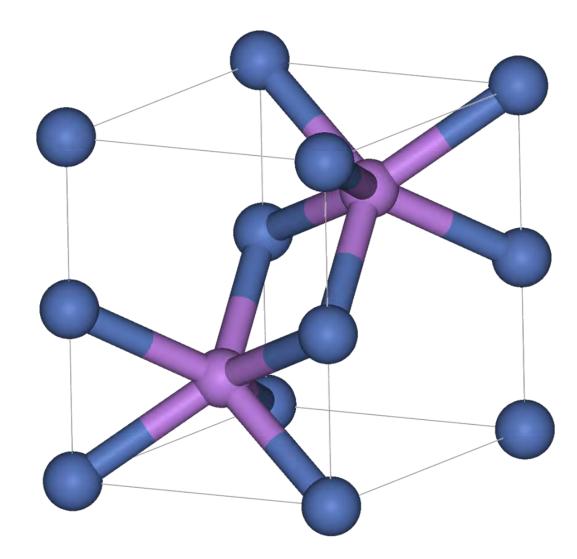
2a: the quantitative relationship between constituents in a chemical substance

b: the quantitative relationship between two or more substances especially in processes involving physical or chemical change

# The Physic behind

#### NiS particles are not alike

- Some are contaminated with iron
- Some contain different proportions of Sulphur
  - NiS, Ni7S6 + NiS, NiS1.01 + Ni3S4
- This change the transformation's dynamic
- Slowest transformation rate High Sulphur % Causes late NiS breakage Might survive 290°C test



# 260°C ± 10°C

- Enhances safety
  - Eliminate more particles
- Reduce the soaking time
- Reduce the soaking cost
- Reduce environment impact due to reduced energy consumption
- Lessen the de-tempering effect
  - The surface compression level is slightly lower after HST



# The Real Takeaway

This is a secret

# Don't tell it to more than one person at the time

# The Real Takeaway

# Use Annealed Glass

Perfectly Flat

No Anisotropy

No NiS breakage

### Merci

Louis Moreau

